Fax: +974 444 19578

البنك التجاري للخدمات المالية (ذ.م.م.) ص.ب ٢٣٢٣، الدوحة، قطر هاتف: ٩٥٥٢ ع٩٧٤+ فاكس : ٩٧٧٨ إع84 ع٩٧٨+



December 21, 2022

GLOBAL MARKETS

Indices	Closing	Cha	nge	Perforn	nance
indices	Level	Value	(%)	MTD (%)	YTD (%)
Global					
S&P 500	3,821.6	4.0	0.1	(6.3)	(19.8)
Dow Jones Ind. Average	32,849.7	92.2	0.3	(4.5)	(9.6)
Nasdaq 100	11,072.4	(12.2)	(0.1)	(8.1)	(32.2)
FTSE 100	7,370.6	9.3	0.1	(2.5)	(0.2)
DAX 30	13,884.7	(58.2)	(0.4)	(4.2)	(12.6)
CAC 40	6,450.4	(22.9)	(0.4)	(4.5)	(9.8)
BIST 100	5,419.0	27.1	0.5	7.4	191.7
Nikkei	25,568.0	(669.6)	(2.5)	(2.5)	(4.4)
Hang Seng	19,094.8	(258.0)	(1.3)	3.3	(17.3)
Shanghai Composite	3,073.8	(33.3)	(1.1)	(1.8)	(14.6)
BSE Sensex	61,702.3	(103.9)	(0.2)	(2.3)	6.1
GCC					
QE Index	10,964.3	(22.3)	(0.2)	(8.6)	(5.5)
Saudi Arabia (TASI)	10,280.2	94.0	0.9	(5.9)	(9.7)
UAE (ADX)	10,343.1	(15.3)	(0.2)	(1.8)	22.0
UAE (DFM)	3,348.4	8.3	0.3	0.5	4.5
Kuwait (KSE)	7,229.8	(67.5)	(0.9)	(3.6)	3.6
Oman (MSM)	4,817.5	15.0	0.3	4.1	16.3
Bahrain (BAX)	1,857.0	2.9	0.2	(0.6)	3.2
MSCI GCC	686.2	(4.0)	(0.6)	(5.7)	(7.2)
Dow Jones Islamic	4,837.0	(1.7)	(0.0)	(5.8)	(25.1)
Commodity					
Brent (USD/bbl)	80.0	0.2	0.2	(6.4)	2.8
WTI (USD/bbl)	76.1	0.9	1.2	(5.5)	1.2
Natural Gas (USD/mmBTU)	5.3	(0.5)	(9.0)	(23.1)	42.8
Gold Spot (USD/t oz.)	1,815.9	28.2	1.6	4.0	(0.6)
Copper (USD/lb)	3.8	0.0	0.4	1.8	(14.8)
Source: Refinitiv Eikon					

QATAR MARKET OVERVIEW

-				
GCC Fundamentals	P/E (x)	P/B (x)	Dividend Yield (%)	Value Traded (USD mn)
Qatar All Share	12.4	1.3	4.0	82.9
DSM 20	12.2	1.4	4.2	76.2
Saudi Arabia (TASI)	15.8	2.4	3.3	1,158.3
UAE (ADX)	18.7	2.9	2.0	248.5
UAE (DFM)	8.8	1.0	3.2	48.0
Kuwait (KSE)	18.8	1.7	2.7	177.9
Oman (MSM)	12.0	0.9	4.5	5.4
Bahrain (BAX)	7.1	1.0	0.0	0.8
Source: Refinitiv Eikon				

Source: Refinitiv Eikon							
Qatar Trading Activity	Close	1D Ch	ange	Performance		Vol.	P/E
	Price	Value	(%)	YTD	YoY (%)	('000)	TTM
				(%)			
Top Gainers							
QLM LIFE	4.9	0.4	9.1	(3.0)	(2.0)	21.4	21.2
GULF WAREHOUSI	3.9	0.1	3.7	(13.0)	(13.8)	637.3	9.9
ALKHALEEJ GROU	2.1	0.0	2.2	(41.7)	(43.5)	14.8	12.5
QA NAT CEMENT	4.7	0.1	1.9	(8.1)	(8.1)	18.5	13.4
QA GAS TRANSPO	3.8	0.1	1.6	15.1	15.4	1,890.7	14.2
Top Losers							
QA ISLAMIC INS	8.4	(0.4)	(4.4)	5.0	5.1	81.0	11.6
MEDICARE GROUP	6.1	(0.2)	(2.7)	(28.0)	(26.2)	4.2	21.1
OOREDOO QSC	9.1	(0.2)	(2.0)	28.9	33.3	2,021.8	10.2
ESTITHMAR HLD	1.8	(0.0)	(1.9)	47.6	41.3	5,883.1	22.0
QA INTL IS BK	10.6	(0.2)	(1.6)	15.3	13.3	702.4	16.8

Source: Refinitiv Eikon; Note: Prices are in local currency.

MARKET COMMENTARY

Global

Wall Street closed slightly higher on Tuesday after four sessions of declines, but investors fretted about weak holiday shopping and rising bond yields added pressure after the Bank of Japan's (BoJ) surprise tweak of monetary policy. The DJIA rose 0.3%, the S&P 500 gained 0.1% and the Nasdaq 100 dropped 0.1%.

European shares fell, bogged down by real estate and technology stocks, after the Bank of Japan rattled global markets with a surprise policy shift that would allow long-term interest rates to rise more. The region wide STOXX 600 index was down 0.9%, touching its lowest levels since Nov. 10.

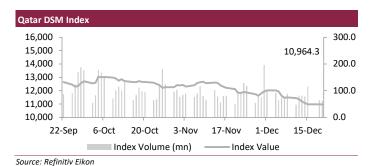
Japan's Nikkei share average tumbled 2.5% a more than two-month low after the central bank caught investors off-guard by letting long-term interest rates to rise. China stocks extended losses as the country grappled with surging COVID-19 cases, while investors took no comfort as the country also kept benchmark lending interest rates unchanged.

GCC

Stock markets in the Gulf ended mixed on Tuesday, amid growing concerns over a global economic downturn and volatile energy prices. Saudi Arabia's benchmark index reversed early losses to close 0.9% higher, with Al Rajhi Bank advancing 3.7% and Retal Urban Development Co rising 1.8%. Dubai's main share index added 0.3%, buoyed by a 10.1% surge in National Central Cooling Co. In Abu Dhabi, the index eased 0.2%.

Oatar

The Qatari index dropped 0.2%, hit by Qatar Islamic Insurance (-4.4%) and the Medicare Group (-2.7%) were the top losers of the day. Out of the 44 traded stocks, 15 advanced, 23 declined and 6 remained unchanged. Total traded volume in the market was higher than the previous trading session. The Insurance index up 0.5% and the Transportation index also advanced by 0.5% while the Telecoms index down 1.5%.



QE Sector Indices Closing Level 1D Change (%) Banks & Financial Services 4,539.5 (0.1)Consumer Goods & Services 8,135.6 (0.7)Industrials 3,836.2 0.1 Insurance 2,246.6 0.5 **Real Estate** 1,609.4 (0.7)Telecoms 1,312.5 (1.5)Transportation 4,419.3 0.5

Source: Refinitiv Eikon		
Qatar Trading Summary	Buy (%)	Sell (%)
Qatari Individuals	24.8	24.7
Qatari Institutions	29.6	30.1
Qatari – Total	54.4	54.8
Foreign Individuals	11.5	11.0
Foreign Institutions	34.1	34.1
Foreign – Total	45.6	45.2

Source: Qatar Exchange

Tel: +974 4449 5522 Fax: +974 444 19578 **البنك التجاري للخدمات المالية (ذ.م.م.)** ص.ب ٢٣٢٣، الدوحة، قطر هاتف: ٩٧٢٢ ع٩٧٤ + فاكس: ٩٧٧٨ ع٩٧٤ +



December 21, 2022

GLOBAL NEWS

- The US Postal Service announced that it will more than double its planned purchases of electric delivery vehicles, leveraging funding from Congress and responding to White House pressure to reduce emissions. (Source: Reuters)
- Private oil and gas companies in the US are increasingly turning to a niche financing structure that securitizes their output, providing a funding avenue for producers and owners as traditional sources become more expensive or simply dry up. (Source: Reuters)
- In many countries, corporate earnings growth is expected to slow in the coming year as higher inflation and rising interest rates take an even greater toll and businesses prepare for the possibility of a global economic downturn. (Source: Reuters)
- Europe faces a much tougher task to rebuild gas stocks next year compared with this winter, meaning energy bills are likely to stay high and governments could have to implement painful rationing measures they have so far avoided. (Source: Reuters)
- Japan designated 11 key fields, including semiconductors, batteries, and rare earths, as critical materials that must be secured permanently even in times of emergency. (Source: Mainichi)
- The Bank of Japan expanded the trade band for long-term Japanese government bond yields, a surprise moves those financial markets misinterpreted as a rate hike, after the central bank swam against the global trend of monetary tightening. (Source: Mainichi)
- China's efforts to build an institutional system conducive to high-level opening-up and to seek membership in high-standard economic and trade agreements will boost market expectations and corporate confidence in 2023, according to market observers and corporate executives. (Source: China Daily)
- China's proactive fiscal policy is expected to be effective by scaling up general transfer payments more efficiently and making better use of fiscal funds to meet the needs of key investment projects, boost demand, and secure essential livelihoods, according to officials and experts. (Source: China Daily)
- Renewable energy is now much cheaper in Turkey than fossil fuels, which are responsible for roughly one-fifth of the country's inflation since May, and continued growth of renewables could protect consumers from high fuel bills. (Source: Daily Sabah)

GCC NEWS

- According to a report, with a global recession expected early next year, oil production cuts, and rising borrowing costs, the Middle East's GDP growth in 2023 is expected to be lower. (Source: Trade Arabia)
- According to a Forbes Middle East report, the 50 most-funded startups in the MENA region have raised USD 3.2bn in funding, up from USD 3bn in 2021. Forbes Middle East has published its annual list of the MENA region's Top 50 Most-Funded Startups for 2022, highlighting the mission-driven young businesses attracting investor interest. (Source: Trade Arabia)
- ▶ ALEC Engineering and Construction, which is owned by the Dubai government, is acquiring Target Engineering, a subsidiary of Arabtec that was dissolved by shareholders in 2020. ALEC, which is owned by the Investment Corporation of Dubai, the emirate's main investment arm, stated that the companies' combined revenues will be USD 2bn. (Source: Zawya)
- AstraZeneca, a science-led biopharmaceutical company and one of the top 10 biopharma companies in the world, and G42 Healthcare, an Alpowered healthcare company, have signed a strategic partnership

- agreement to locally manufacture innovative drugs in Abu Dhabi. (Source: Zawya)
- Despite being described as very risky and unfortunate at the time, an OPEC+ decision to cut oil production by 2mn barrels per day proved to be the right one for supporting oil market stability, Saudi Arabia's energy minister said. (Source: Arab News)
- According to a recent press release, COFE App, a leading online coffee platform, has signed an agreement to officially launch its partnership with the Saudi Coffee Company, to boost the domestic coffee market. (Source: Arab News)
- As Saudi Arabia emerges from the shadow of the COVID-19 pandemic, hotels, and businesses in the holy cities of Makkah and Madinah are reviving due to an increased flow of Umrah pilgrims. (Source: Arab News)
- According to a KPMG report, the performance of Saudi banks remained strong during the first 9M-22, with net profit increasing by 26.21% YoY to SAR 46.41bn (USD 12.3bn). (Source: Arab News)
- Sohar International, an Oman-based Islamic bank, announced that it
 has signed a MoU with Fortescue Future Industries, a global leader in
 developing green energy projects, to support the company's plans for
 the Sultanate. (Source: Zawya)
- The Oman Investment Authority, the Gulf state's sovereign wealth fund, plans to invest OMR 1.9bn (USD 4.95bn) in 2023, according to state media. According to the OIA, funding for the investment projects will come from the private sector, both domestic and foreign, as well as financial institutions and the agency itself or its subsidiaries. (Source: Reuters)
- According to state media, Oman's 2023 budget estimates revenue at OMR 11.65bn (USD 30.34bn) and expenditure at OMR 12.95bn, with an OMR 1.3bn budget deficit. (Source: Reuters)
- Bahrain's housing experience has been commended. More initiatives will be launched by the government in collaboration with the private sector to increase investment opportunities and ensure adequate housing for citizens. (Source: Gulf News)
- According to BNA, steady progress is being made on the second phase of the King Faisal Corniche and The Avenues-Bahrain project, which is scheduled to be completed in the first half of 2024. (Source: Trade Arabia)
- Kuwait's oil sector is facing a cash shortage, which could have an impact on the Gulf emirate's hydrocarbon projects, according to the Arabic language daily Alrai, which suffered from a deficit of nearly KWD 2.925bn (USD 9.65bn) at the end of fiscal year 2021-2022. (Source: Zawya)

QATAR NEWS

- The Industrial Production Index increased by 2.5% in October 2022 compared to the same month in 2021, reaching 99.0 points, a 3.3% decrease from the previous month. (Source: Gulf Times)
- Key stakeholders and players in Qatar's travel and tourism sector are optimistic that 2023 will see an increase in industry-related activities such as tours and meetings, incentives, conferences, and exhibitions, among others. (Source: Gulf Times)
- The travel and tourism sector will spur 7.6% growth in Qatar's non-oil economy this year, the fastest pace since 2015, according to a report commissioned by the Institute of Chartered Accountants in England and Wales. (Source: Gulf Times)
- ▶ The resounding success of the FIFA World Cup Qatar 2022 lays the groundwork for Qatar to host major international events for the foreseeable future. The tournament will also significantly boost the development of the country's business sectors, including logistics. (Source: Gulf Times)

Commercial Bank Financial Services (L.L.C.)
PO Box 3232, Doha, State of Qatar
Tel: +974 4449 5522
Fax: +974 444 19578

البنك التجاري للخدمات المالية (ذ.م.م.) ص.ب ٢٣٢٣، الدوحة، قطر هاتف: ٩٥٥٢ ع٩٧٠+ فاكس: ٩٧٧٨ ع٤٤٤ ع٩٧٨+



December 21, 2022

FX RATES

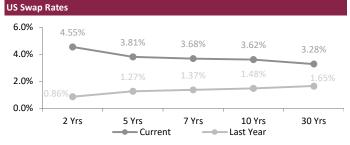
Currencies	Value	Currencies	Value
EUR/USD	1.0651	USD/QAR	3.6400
USD/JPY	131.7000	EUR/QAR	3.8770
GBP/USD	1.2211	JPY/QAR	0.0276
USD/CHF	0.9260	GBP/QAR	4.4448
USD/CAD	1.3609	CHF/QAR	3.9309
AUD/USD	0.6677	CAD/QAR	2.6747
NZD/USD	0.6347	AUD/QAR	2.4304
USD/INR	82.1000	INR/QAR	0.0443
USD/TRY	18.6479	TRY/QAR	0.1952
USD/ZAR	17.2988	ZAR/QAR	0.2104
USD/BRL	5.1996	BRL/QAR	0.7001

Source: Refinitiv Eikon

INTERBANK OFFERING & US SWAP RATES

Duration	Overnight	1 Week	1 Month	3 Month	1 Year
LIBOR	4.32	0.08	4.35	4.74	5.43
EURIBOR	(0.65)	1.60	1.80	2.06	3.06
QAIBOR	4.88	4.92	5.00	5.12	5.42
SAIBOR	4.56	4.68	4.84	5.24	5.87
EIBOR	4.27	4.37	4.50	4.52	4.96
BMIBOR	5.12	5.33	6.03	6.06	6.51
KIBOR	2.38	3.38	3.56	4.00	4.56

Source: Refinitiv Eikon



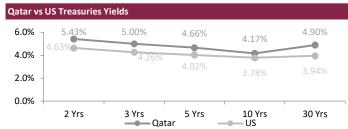
Source: Refinitiv Eikon

FX Commentary

The USD fell after the Bank of Japan surprised markets with a policy shift, paving the way for the end of the country's ultra-accommodative monetary policy. The US Dollar index was down 0.7% at 103.96.

The EUR/USD traded up 0.2% at 1.0621, with the euro still basking in the hawkish stance taken by the ECB last week. The GBP/USD went up 0.3% at 1.2181. The USD/JPY traded down 3.8% at 131.70, with the pair falling to a 4-month low, following the surprise move seen as a precursor to the BOJ eventually tightening policy. The USD/CNY traded down 0.3% at 6.9600 even as the People's Bank of China held its key lending rate at historic lows. The USD/CAD went down 0.2% at 1.3609. The risk-sensitive AUD/USD traded down 0.3% at 0.6677 and the NZD/USD traded down 0.3% at 0.6347.

SOVEREIGN YIELD CURVES & CDS SPREAD



Source: Refinitiv Eikon, Investing.com

5 Years CDS	Spread	6M Change
US	25.0	8.4
UK	27.6	16.4
Germany	19.0	8.0
France	27.5	5.0
Italy	134.6	12.4
Greece	132.8	(22.3)
Russia	13,775.2	0.0
Japan	25.2	5.0

5 Years CDS	Spread 6N	/I Change
Turkey	525.0	(283.1)
Brazil	257.8	(18.7)
Egypt	865.7	(28.6)
Abu Dhabi	46.2	(15.0)
Bahrain	218.9	(85.5)
Dubai	87.1	(32.7)
Qatar	47.1	(15.0)
Saudi Arabia	58.6	(5.6)

Source: Refinitiv Eikon, worldgovernmentbonds.com

ECONOMIC CALENDAR

LCOITO	WIIC CALLIND	PAIX			
Time	Country	Event	Period	Survey	Prior
16:30	Canada	CPI BoC Core YoY	Nov	NA	5.8%
16:30	Canada	CPI BoC Core MoM	Nov	NA	0.4%
18:00	US	Consumer Confidence	Dec	101.0	100.2
18:00	US	Existing Home Sales	Nov	4.20mn	4.43mn
08:00	Japan	Leading Indicator Revised	Oct	NA	0.8
14:00	UK	CBI Distributive Trades	Dec	NA	-19
16:30	US	Current Account	Q3	-224.0bn	-251.1bn
16:30	Canada	CPI Inflation MoM	Nov	-0.1%	0.7%
16:30	Canada	CPI Inflation YoY	Nov	6.6%	6.9%
18:00	US	Exist. Home Sales % Chg	Nov	-5.2%	-5.9%
19:00	Russia	PPI MoM	Nov	NA	-2.5%
21:00	US	20Y Bond Auc - TA	21 Dec	NA	15,00,00,13,400.000
21:00	US	20Y Bond Auc - HY	21 Dec	NA	4.072%
21:00	US	20Y Bond Auc - BTC	21 Dec	NA	2.640
21:00	US	20Y Bond Auc - HAP	21 Dec	NA	21.680%

Source: Refinitiv Eikon

البنك التجاري للخدمات المالية (ذ.م.م.) ص.ب ٢٣٣٣، الدوحة، قطر هاتف: ٩٧٤ ع٩٧٤ + فاكس: ٩٧٧٨ ع٩٧٤ +



December 21, 2022

QSE MAIN FINANCIAL INDICATORS (as on 20th December 2022)

Company		Dividend Yield	P/B Ratio	P/E Ratio	EPS	BV/Share	Stock Price	
ORB	Company	(%)	(x)	(x)	(QR)	(QR)	(QR)	Company
Comm. Bank of Catar	QNB							QNB
Comm. Bank of Catar	Qatar Islamic Bank	2.79	1.85	13.22	1.42	10.47	20.61	المصرف
Ahil Bank 3.56 1.31 1.492 0.77 2.89 4.01 الأخيال 11.11 11.1	Comm. Bank of Qatar	3.27	0.81	9.76	0.50	5.95	4.89	
المدال Salam Itelanic Bank 3.53 1.80 16.79 0.59 5.75 10.62 1.24	Doha Bank	3.69	0.44	8.47	0.23	4.60	2.03	بنك الدوحة
المدال Salam Itelanic Bank 3.53 1.80 16.79 0.59 5.75 10.62 1.24	Ahli Bank	3.56	1.31	14.92	0.27	2.89	4.01	الاهلى
Rayan 5.28 1.24 21.92 0.22 3.20 3.22 الحيال (John Classing) O.0 1.16 6.88 0.20 0.71 1.15 O.71 51-91 Valor Charles 0.00 0.52 35.36 -0.04 1.35 0.71 51-91 51-15 51-15 51-15 51-15 51-15 61-15 1.15 61-15 1.15 61-16 51-15 4.30 0.56 1.15 61-16 1.60 2.81 1.16 1.60 2.81 1.31 1.15 4.30 0.55 4.30 3.22 1.42 1.323 0.69 5.60 1.50 1.50 1.50 1.50 1.50 1.50 0.63 1.60 1	Intl. Islamic Bank	3.53	1.80	16.79	0.59	5.75	10.62	
National Leasing 0.00 0.52 35.36 0.04 1.35 0.71 51-51	Rayan	5.28	1.24	21.92	0.22	3.20	3.22	الريان
العادة 0.00 0.98 29.77 0.10 2.59 1.15 قطريعان 0.50 0.34 0.50 0.2 0.93 0.55 قطريعان 0.50	Qatar First Bank (QFC)	0.00	1.16	6.68	0.20	0.72	1.16	الأول QFC
מוצרים (180 מור שור של 180 מור	National Leasing	0.00	0.52	35.36	-0.04	1.35	0.71	الاجارة
Imms	Dlala	0.00	0.98	29.77	0.10	2.59	1.15	دلالة
Banks Financial Services 3.32 1.42 13.23 0.69 4.73 4.72	Qatar Oman	1.80	0.64	103.93	0.02	0.93	0.56	قطروعمان
الله المعالمة المعال	Inma	1.16	1.60	21.81	0.11	2.57	4.30	إنماء
العلياء (1942 1945	Banks & Financial Services	3.32	1.42	13.23	0.69	4.73		البنوك والخدمات المالية
Salam International 0.00 0.46 15.51 0.05 1.36 0.63 0.64 0.67 2.13 0.28 3.66 6.12 0.61	Zad Holding Company	4.13	2.96	22.01	0.69	5.60	15.00	زاد
Medicare 4,08 1.67 21.13 0.28 3,66 6.12 بالحيابة السياسا (Claram 1.92 1.43 76.36 0.03 2.24 3.13 السياسا (Claram) 4.09 2.02 1.766 0.98 9.09 18.58 3.13 display 6.61 9.09 18.58 2.04 ch.03 display 4.04 0.00 -0.37 1.54 2.04 2.04 ch.01 3.67 2.72 12.579 0.61 4.81 7.75 16.51 3.03 3.13 0.07 1.75 16.51 1.53 1.53 1.54 1.48 1.48 1.84 1.84 1.84 3.60 7.75 1.65 1.53 1.53 1.53 1.53 1.53 1.53 1.53 1.53 1.54 1.44 1.84 1.84 1.84 1.34 3.04 4.67 1.65 1.33 1.04 4.67 4.69 4.40 1.04 1.04 1.04 1.04 1.04 1.04 1.04 1.04 1.04	Qatar German Co. Med	0.00	4.13	113.62	0.01	0.28	1.23	الطبية
Cinema 1.92 1.43 75.36 0.03 2.24 3.13 السينيا Gatar Fuel 4.09 2.02 17.66 0.98 9.09 18.58 2.04 0.01 2.07 1.54 2.04 0.01 2.07 1.54 2.04 0.01 2.07 1.54 2.04 2.04 0.01 2.07 1.54 2.04 2.04 0.02 0.07 1.54 2.04 2.04 1.04 2.04 1.04 1.04 1.02 1.02 1.04 1.04 1.04 1.02 3.51 1.05 1.04 1.04 1.04 1.03 3.31 0.07 1.19 1.33 1.04	Salam International	0.00	0.46	15.51	0.05	1.36	0.63	السلام
المعادلة العالم	Medicare	4.08	1.67	21.13	0.28	3.66	6.12	الرعاية
Virdiam 0.00 1.40 0.00 -0.37 1.54 2.04 Mannai Corp. 3.87 2.72 125.79 0.61 4.81 7.76 15-11 Jack 3.87 2.72 125.79 0.61 4.81 7.75 16-51 Jack 1.53 2.17 17.36 0.98 7.75 16-51 Jack 1.34 0.30 3.31 0.07 1.19 153 153 Jack 1.34 1.30 3.31 0.07 1.19 153 154 Jack 1.46 1.34 3.50 1.36	Cinema	1.92	1.43	76.36	0.03	2.24	3.13	االسينما
Mannai Corp. 3.87 2.72 125.79 0.61 4.81 7.76 7.76 7.75 7.	Qatar Fuel	4.09	2.02	17.66	0.98	9.09	18.58	قطر للوقود
المراقب المعادلة الم	Widam	0.00	1.40	0.00	-0.37	1.54	2.04	ودام
المراقب المعادلة الم	Mannai Corp.	3.87	2.72	125.79	0.61	4.81	7.76	مجمع المناعي
Consumer Goods & Services 4.04 1.84 18.48 0.34 3.50 الخديمات (Muman Co. 3.33 0.82 8.12 0.29 3.57 3.05 3.05 Industricance 0.00 3.33 0.82 8.12 0.29 3.57 3.05 3.05 Industricance 4.69 3.00 4.67 4.69 3.00 4.67 4.69 4.60 4.60 4.60 4.60 4.67 4.69 4.60 4.67 4.69 4.60 4.67 4.69 4.60 4.62 1.00 4.62 1.00 4.62 1.00 4.62 1.00 4.62 1.00 4.62 1.00 4.62 1.00 4.62 1.00 4.62 1.00 4.62 1.00 4.62 1.00 4.00	Al Meera	5.45	2.17	17.36	0.98	7.75	16.51	
التحويلية الطلاقة المستقدة ال	Baladna	3.47	1.30	33.13	0.07	1.19	1.53	
National Cement Co. 6.40 1.00 13.43 0.34 4.67 4.69 1.00	Consumer Goods & Services	4.04	1.84	18.48	0.34	3.50		الخدمات والسلع الاستهلاكية
Industries Qatar 7.67 1.95 8.30 1.34 6.53 13.03 13.03 13.04 17.15 14.05 13.05	Ind. Manf. Co.	3.93	0.82	8.12	0.29	3.57	3.05	التحويلية
The Investors 0.00 1.39 22.05 0.03 0.92 1.81 1.81 1.81 1.81 1.85 1.32 12.55 1.33 10.74 17.59 1.32 17.59 1.34 17.59 1.34 17.59 1.34 1.35 1.34 17.59 1.34 1.35 1.34 1.35 1.3	National Cement Co.	6.40	1.00	13.43	0.34	4.67	4.69	الاسمنت
The Investors 0.00 1.39 22.05 0.03 0.92 1.81 1.81 1.81 1.81 1.85 1.32 12.55 1.33 10.74 17.59 1.32 17.59 1.34 17.59 1.34 17.59 1.34 1.35 1.34 17.59 1.34 1.35 1.34 1.35 1.3	Industries Qatar	7.67	1.95	8.30	1.34	6.53	13.03	صناعات قطر
Aamal 4.95 0.82 17.98 0.05 1.25 1.01 اعدال الخليج الدولية Gulf International 0.00 0.80 10.12 0.03 1.75 1.52 1.52 Investment Holding 0.00 1.80 14.53 0.15 1.36 2.19 Investment Holding 0.00 1.39 22.05 0.03 0.92 1.81 historic libration GAMCO 5.03 1.32 7.94 0.15 1.14 1.59 208 QAMCO 5.03 1.32 7.94 0.15 1.14 1.59 208 QAMCO 5.03 1.32 7.94 0.15 1.14 1.59 208 200 263 201 1.04 2.66 1.60 3.40 2.02 202 203 201 3.40 2.02 203 201 3.40 2.02 201 3.40 2.02 2.00 3.01 1.75 2.83 8.40 2.00 3.01 1.75 2.83					0.03			المستثمرين
Gulf International 0.00 0.80 10.12 0.03 1.75 1.52 الخليج الدولية Mesaieed 5.02 1.60 14.53 0.15 1.36 2.19 مسيعيد Investment Holding 0.00 1.39 22.05 0.03 0.92 1.81 1.92 GAMCO 5.03 1.32 7.94 0.15 1.14 1.59 0.00 Industrials 6.22 1.61 9.73 0.37 2.63 1.00 0.00 0.00 0.01 3.40 2.02 0.00 0.00 0.01 3.40 2.02 0.00 0.02 1.128 0.16 3.40 2.02 0.00 0.02 0.00 0.84 9.38 0.15 2.38 2.00 0.00 0.02 0.00 0.26 21.23 0.11 5.86 1.52 0.00 0.02 2.00 0.00 0.02 2.00 0.00 0.00 0.00 0.00 0.00 0.00 0.00 0.00 0.00 <	Electricity & Water	4.55	1.32	12.55	1.33	10.74	17.59	كهرياء وماء
Mesaieed 5.02 1.60 14.53 0.15 1.36 2.19 Investment Holding 0.00 1.39 22.05 0.03 0.92 1.81	•			17.98	0.05	1.25		- 19
Mesaieed 5.02 1.60 14.53 0.15 1.36 2.19 Investment Holding 0.00 1.39 22.05 0.03 0.92 1.81	Gulf International	0.00	0.80	10.12	0.03	1.75	1.52	
المكود الملاحث المراحث المرحث المرحث المرحث المراحث المراحث المراحث المراحث المراحث المراحث المراحث ا	Mesaieed		1.60	14.53	0.15	1.36		
المكود الملاحث المراحث المرحث المرحث المرحث المراحث المراحث المراحث المراحث المراحث المراحث المراحث ا	Investment Holding							استثمار القابضة
Industrials 6.22 1.61 9.73 0.37 2.63 Lead Lead Dela Insurance 4.94 0.72 11.28 0.16 3.40 2.02 2.02 add 2.00 2.02 2.00 2.02 2.00 2.00 2.00 2.00 2.00 2.00 2.01 2.00 2.00 2.00 2.12 3.01 3.57 0.97 12.47 0.16 2.07 2.10 2.00 2.	•				0.15		1.59	قامكو
Doha Insurance 6.00 0.84 9.38 0.15 2.38 2.00 2.00 2.00 2.00 2.123 2.13 2.38 2.00 2.00 2.00 2.00 2.00 2.123 2.01 2.00 2	Industrials							الصناعات
General Insurance 0.00 0.26 21.23 0.11 5.86 1.52 العامة Alkhaleej Takaful 3.57 0.97 12.47 0.16 2.07 2.10 الخليج التكافلي Islamic Insurance 4.76 2.86 11.63 0.57 2.83 8.40 New Company QLM 4.49 3.32 21.17 0.30 1.77 4.90 4.90 New Company United Dev. Company 4.16 0.42 13.17 0.09 3.11 1.32 1.32 1.32 Barwa 5.91 0.55 10.29 0.29 5.36 2.96	Qatar Insurance	4.94	0.72	11.28	0.16	3.40	2.02	قطر
General Insurance 0.00 0.26 21.23 0.11 5.86 1.52 العامة Alkhaleej Takaful 3.57 0.97 12.47 0.16 2.07 2.10 كال الخاصة Islamic Insurance 4.76 2.86 11.63 0.57 2.83 8.40 8.40 QLM 4.49 3.32 21.17 0.30 1.77 4.90 4.90 United Morrisonce 4.93 0.75 0.00 0.22 2.47 United Dev. Company 4.16 0.42 13.17 0.09 3.11 1.32 3.31 Barwa 5.91 0.55 10.29 0.29 5.36 2.96 2.96 9.02 Ezdan Holding 0.00 0.86 193.93 0.00 1.22 1.09 3.31 1.22 1.09 3.35 0.71 1.09 3.47 1.09	Doha Insurance	6.00	0.84	9.38	0.15	2.38	2.00	الدوحة
الأساركمية العلاقة ال	General Insurance	0.00	0.26	21.23	0.11	5.86	1.52	-
الأسلامية العلاقة الع	Alkhaleei Takaful	3.57	0.97	12.47	0.16	2.07	2.10	الخليج التكافلي
التأمين البتامين البتامين المتحدة للتأمين المتحدة للتأمين المتحدة للتأمين المتحدة للتأمين المتحدة للتنمية المتحدة المتحددة المتحدة المتحددة المتحد	•	4.76	2.86	11.63	0.57	2.83	8.40	
التأمين البتامين البتامين المتحدة للتأمين المتحدة للتأمين المتحدة للتأمين المتحدة للتأمين المتحدة للتنمية المتحدة المتحددة المتحدة المتحددة المتحد	QLM	4.49	3.32	21.17	0.30	1.77	4.90	كيو إل إم
United Dev. Company 4.16 0.42 13.17 0.09 3.11 1.32 المتحدة للتنمية Barwa 5.91 0.55 10.29 0.29 5.36 2.96 2.96 بوق 9.00 0.86 193.93 0.00 1.22 1.09 1.09 إذان القابضة 0.00 0.81 0.00 -0.21 0.85 0.71 0.01 Real Estate 4.21 0.53 13.12 0.04 1.86 0.05 0.00 Vodedoo 3.31 1.22 10.15 0.01 6.63 9.05 Ooredoo Vodafone Qatar 3.67 1.48 14.98 0.08 1.09 1.64 0.00 1.01 Telecoms 3.35 1.42 11.23 0.19 3.47 0.00 1.01 0.00 <td< td=""><td></td><td>4.93</td><td></td><td>0.00</td><td></td><td>2.47</td><td></td><td></td></td<>		4.93		0.00		2.47		
Barwa 5.91 0.55 10.29 0.29 5.36 2.96 2.96 Ezdan Holding 0.00 0.86 193.93 0.00 1.22 1.09 1.09 Mazaya 0.00 0.81 0.00 -0.21 0.85 0.71 1.00 Meal Estate 4.21 0.53 13.12 0.04 1.86 0.00 0.00 Vodedoo 3.31 1.22 10.15 0.01 6.63 9.05 Ooredoo Vodafone Qatar 3.67 1.48 14.98 0.08 1.09 1.64 0.00 1.00 Vedar Navigation 2.95 0.72 12.55 0.64 12.96 10.17 10.17 10.14 0.00 0.00 1.00 <td></td> <td></td> <td></td> <td></td> <td></td> <td></td> <td>1.32</td> <td></td>							1.32	
Ezdan Holding 0.00 0.86 193.93 0.00 1.22 1.09 1.09 Mazaya 0.00 0.81 0.00 -0.21 0.85 0.71 مزايا Real Estate 4.21 0.53 13.12 0.04 1.86 9.05 Ocredoo Vodedoo 3.31 1.22 10.15 0.01 6.63 9.05 Ocredoo Vodafone Qatar 3.67 1.48 14.98 0.08 1.09 1.64 1.64 Telecoms 3.35 1.42 11.23 0.19 3.47 1.01 1.01 1.01 Qatar Navigation 2.95 0.72 12.55 0.64 12.96 10.17 1.01 1.01 Gulf warehousing Co 2.53 1.07 9.86 0.38 3.53 3.95 3.95 Nakilat 3.16 1.92 14.17 0.24 1.58 3.80 3.80 Transportation 3.06 1.25 13.14 0.32 3.52 3.52	. ,				0.29	5.36		يروة
Mazaya 0.00 0.81 0.00 -0.21 0.85 0.71 مزايا Real Estate 4.21 0.53 13.12 0.04 1.86 0.05 Ooredoo Ooredoo 3.31 1.22 10.15 0.01 6.63 9.05 Ooredoo Vodafone Qatar 3.67 1.48 14.98 0.08 1.09 1.64 1.64 Vodafone Qatar 3.35 1.42 11.23 0.19 3.47 1.07 <t< td=""><td>Ezdan Holding</td><td></td><td></td><td></td><td></td><td></td><td></td><td></td></t<>	Ezdan Holding							
Real Estate 4.21 0.53 13.12 0.04 1.86 1.86 Ooredoo 3.31 1.22 10.15 0.01 6.63 9.05 Ooredoo Vodafone Qatar 3.67 1.48 14.98 0.08 1.09 1.64 1.64 Vodafone Qatar 3.35 1.42 11.23 0.19 3.47 1.01 1.	•	0.00	0.81		-0.21	0.85	0.71	
Ooredoo 3.31 1.22 10.15 0.01 6.63 9.05 Ooredoo Vodafone Qatar 3.67 1.48 14.98 0.08 1.09 1.64 فودافون قطر Telecoms 3.35 1.42 11.23 0.19 3.47 3.47 10.17 10.17 10.17 10.17 10.17 2.95 0.72 12.55 0.64 12.96 10.17 10.17 3.95 10.17 9.86 0.38 3.53 3.95 3.80 Nakilat 3.16 1.92 14.17 0.24 1.58 3.80 10.15 Transportation 3.06 1.25 13.14 0.32 3.52 3.52				13.12	0.04			العقارات
Vodafone Qatar 3.67 1.48 14.98 0.08 1.09 1.64 1.64 Telecoms 3.35 1.42 11.23 0.19 3.47 1.01 1.01 Qatar Navigation 2.95 0.72 12.55 0.64 12.96 10.17 10.17 Gulf warehousing Co 2.53 1.07 9.86 0.38 3.53 3.95 3.95 Nakilat 3.16 1.92 14.17 0.24 1.58 3.80 3.80 Itall 0.32 3.52 3.06 1.25 13.14 0.32 3.52							9.05	
Telecoms 3.35 1.42 11.23 0.19 3.47 الماحة Qatar Navigation 2.95 0.72 12.55 0.64 12.96 10.17 Gulf warehousing Co 2.53 1.07 9.86 0.38 3.53 3.95 Nakilat 3.16 1.92 14.17 0.24 1.58 3.80 Transportation 3.06 1.25 13.14 0.32 3.52								
Qatar Navigation 2.95 0.72 12.55 0.64 12.96 10.17 Gulf warehousing Co 2.53 1.07 9.86 0.38 3.53 3.95 Nakilat 3.16 1.92 14.17 0.24 1.58 3.80 Transportation 3.06 1.25 13.14 0.32 3.52								
Gulf warehousing Co 2.53 1.07 9.86 0.38 3.53 3.95 مخازن Nakilat 3.16 1.92 14.17 0.24 1.58 3.80 3.80 القلاح Transportation 3.06 1.25 13.14 0.32 3.52							10.17	
Nakilat 3.16 1.92 14.17 0.24 1.58 3.80 Transportation 3.06 1.25 13.14 0.32 3.52	ū							
Transportation 3.06 1.25 13.14 0.32 3.52								
							5.50	
								, J

Source: Refinitiv Eikon; Note: The above-mentioned indicators were calculated according to the latest reliable financial data.

DISCLAIMER

It is understood that any opinions expressed by Commercial Bank Financial Services or its affiliates as to the commentary, market information, and future direction of prices of specific securities reflects the views of the individual analyst who issued them, and not necessarily represent the views of Commercial Bank Financial Services or its affiliates in any way. In no event shall CBFS or its affiliates have any liability for any direct or indirect losses incurred in connection with any decision made, action or inaction taken by any party in reliance upon the information provided in this materials or for any delays, inaccuracies, errors in, or omissions of the said information.



Contact: Commercial Bank Financial Services Dealing Room +974 - 44495050 www.cbfin.ga